Sealed angle gripper

GG25 up to GG100

things worth knowing

Advantages and uses

... high-grip force ... all models available with grip force safety device ...



continuously adjustable stroke

compact design and minimal weight

centrally opening and closing

high precision

any desired installation position

multiple air connection possibilities

position sensing possible through inductive proximity switch



... rust resistant

Characteristics

Function

Drive: double-acting pneumatic cylinder

(depending upon model) double-acting pneumatic cylinder with integrated spring

as fail safe during pressure loss piston with cam lever linkage

Guide: multiple ball bearing

Material

Housing: hard-anodized aluminum

Functional parts: nitrided steel

Maintenance

Power transfer:

Recommended at: 1.5 million cycles

Actuation: filtered high-pressure air (10 μ m), dry or oiled

Maintenance

of the mechanics: via integrated stroke adjustment screw – see owners' manual –

Basic explanations

Terms and illustrations

Grip force safety device: required during pressure loss for maintaining position of work piece

- pneumatic: through pressure retention (one-way valve required DSV 1/8)

- mechanical: through spring pre-tension

spring power: specifications based on minimum spring pre-tension

Total power: arithmetic sum of the individual elements on the gripper jaws

Closing and opening times: required time for the gripper jaws to cover the maximum stroke length

Schematic: displays static forces and momenta that can additionally affect grip force

Models

GG... Drive Internal gripping External gripping Grip force fail safe

<mark>…N</mark> pneumatic • •

...NC pneumatic • •

Accessories

Included with purchase:

Centering sleeves

Bracket for inductive proximity switch

Additional accessory recommendation:

Inductive proximity switch
Page 428
Pneumatic fittings
Page 442
Tubing
Page 444
Control valves
Pressure safety valves
Page 447







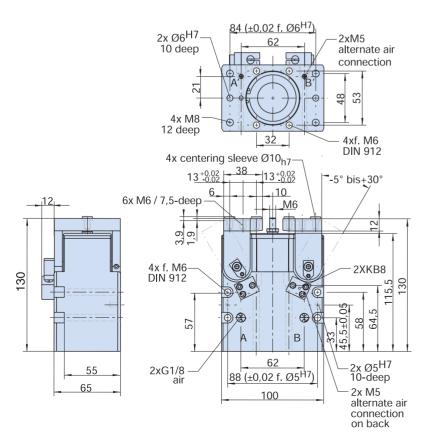
Parallel (Gripper	Three-jaw (gripper	Angle gripp				
GG25	GG32	GG50	GG70	GG100				



Internal-hole gripper

Other grippers



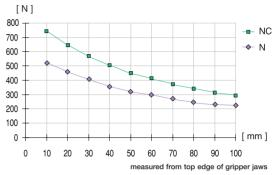


Sealed angle gripper

Electric gripper

Advantages, benefits, comparisons and tips! Stacks of information all about this product are on page 143.

Gripping force as a function of jaw length



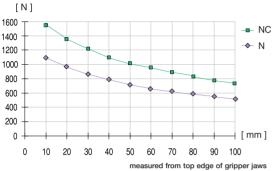
Order no	o.:					
GG50 N	GG50 NC					
Drive:						
pneum.	pneum.					
Stroke p	er jaw [°]:					
35	35					
Gripping	torque in	closing ar	nd opening	[Nm]:		
32	-					
Gripping	torque in	closing [N	lm]:			
-	45					
Self-loci	king via:					
DSV1/8	Spring					
Closing	time/open	ing time [s	i]:			
0,2	0,2					
Repeata	bility ± [m	m]:				
0,05	0,05					
Min./ma	x. operatir	g pressure	e [bar]:			
3/10	5/10					
Air volu	ne per cyc	ele [cm³]:				
109	109					
Min./ma	x. operatir	ig tempera	ature. [°C]:			
5/80	5/80					
Temp. re	esistant ve	rsion up to	150°C [ad	ld to part	number]:	
T3	T3					
Piston d	iameter [n	nm]:				
50	50					
Weight [kg]:					
2,1	2,4					

=	Parallel Gripper		Three-jaw (Three-jaw gripper		Angle gripper		Internal-hole gripper	
	GG25	GG32	GG50	GG70		GG100			

Sealed angle gripper

Advantages, benefits, comparisons and tips! Stacks of information all about this product are on page 143.

Gripping force as a function of jaw length



Order no.: **GG70** NC N Drive: Stroke per jaw [°]: 35 35 Gripping torque in closing and opening [Nm]: Gripping torque in closing [Nm]: 122 Self-locking via: Closing time/opening time [s]: 0.3 Repeatability ± [mm]: 0,05 Min./max. operating pressure [bar]: 3/10 5/10 Air volume per cycle [cm³]: Min./max. operating temperature. [°C]: Temp. resistant version up to 150°C [add to part number]: Piston diameter [mm]: Weight [kg]: 6,8 5,9

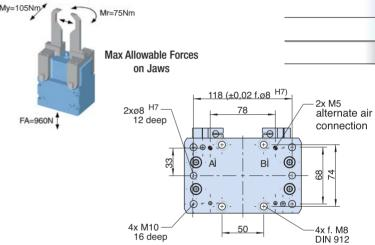
All data measured at 6 bar.

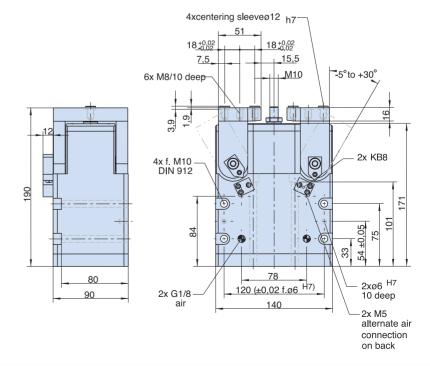
See Page 143 for Accessory list.



Electric gripper

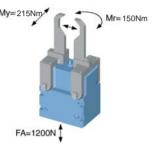
Other grippers

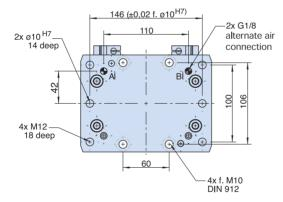


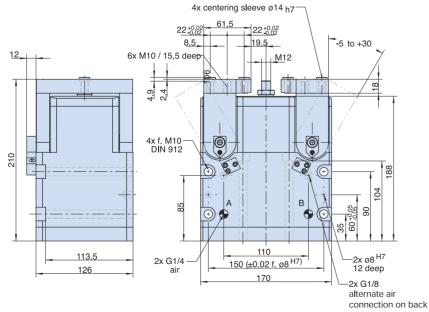


Parallel (Gripper	Three-jaw gripper		Angle gripper		Internal-hole gripper	Other grippers
GG25	GG32	GG50	GG70	GG100			







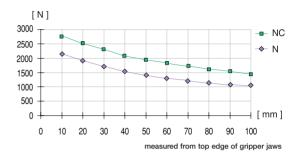


Sealed angle gripper

Electric Gripper

Advantages, benefits, comparisons and tips! Stacks of information all about this product are on page 143.

Gripping force as a function of jaw length



GG100 N	GG100 NC					
Drive:						
pneum.	pneum.					
Stroke p	er jaw [°]:					
35	35					
Gripping	torque in	closing ar	nd opening	[Nm]:		
198	-					
Gripping	torque in	closing [N	lm]:			
-	264					
Self-loci	king via:					
DSV1/8	Spring					
Closing	time/open	ing time [s]:			
0,4	0,4					
Repeata	bility ± [m	m]:				
0,05	0,05					
Min./ma	x. operatir	ng pressure	e [bar]:			
3/10	5/10					
Air volu	ne per cyc	le [cm³]:				
700	700					
Min./ma	x. operatir	g tempera	ture. [°C]:			
5/80	5/80					
Temp. re	esistant ve	rsion up to	150°C [ad	dd to part	number]:	
Т3	Т3					
Piston d	iameter [n	nm]:				
100	100					
Weight [kg]:					
14,3	14,5					

Pivoting arm gripper GK15N up to GK50N

things worth knowing

Advantages and uses ... high-grip force with compact design ... stainless ... continuously adjustable stroke ...

The gripper can return "softly" to the end position using flow control without noticeable time loss, resulting in a longer service life!

... saves the robot a movement and with it, time! ...

Highlight

- high reliability
 - integrated damping during opening
 - centrally opening and closing
 - any desired installation position
 - multiple air connection possibilities
 - position sensing possible through inductive proximity switch

Characteristics

Function

Drive: double-acting pneumatic cylinder
Power transfer: piston and toggle linkage
Guide: heavily loadable slide bearing

Material

Housing: hard-anodized aluminum Functional parts: hard nickeled steel

Maintenance

Recommended at: 1.5 million cycles

Actuation: filtered high-pressure air (10 µm), dry or oiled

Maintenance

of the mechanics: - see owners' manual -

Basic explanations

Terms and illustrations

Grip force safety device: required during pressure loss for maintaining position of workpiece

- mechanical: through the toggle linkage


Total power: arithmetic sum of the individual elements on the gripper jaws

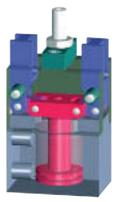
Closing and opening times: required time for the gripper jaws to cover the maximum stroke length
Schematic: required time for the gripper jaws to cover the maximum stroke length
displays static forces and momenta that can additionally affect grip force


Accessories

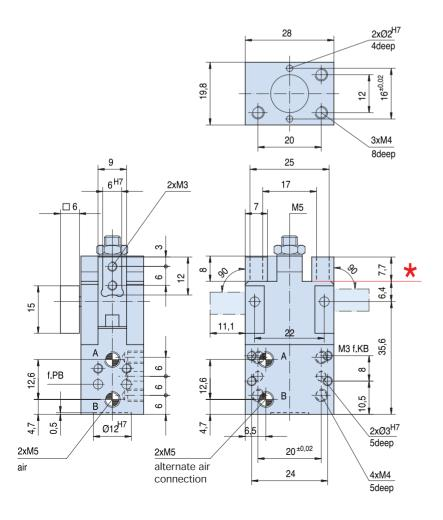
Accessory recommendations:

Accessory recommendations.	
Bumper blocks	Page 154
Inductive proximity switch	Page 428
Bracket for inductive proximity switch	Page 432
Pneumatic fittings	Page 442
► Tubing	Page 444
Control valves	Page 445
Pressure safety valves	Page 447







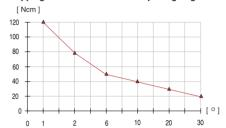


Electric gripper

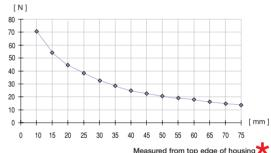
Other grippers

Advantages, benefits, comparisons and tips! Stacks of information all about this product are on page 147.

Gripping force as a function of opening angle



Gripping force as a function of jaw length (measured at 1° opening angle)



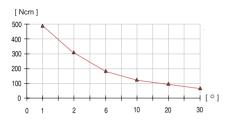
	Measured from top edge of housing								
Order no	0.:								
GK15 N									
Drive:									
pneum.									
Stroke p	er jaw [°]:								
90									
Gripping	g force in c	losing [N]	**:						
70									
Gripping	g torque in	closing [N	lcm]:						
120									
Self-loc	king via:								
mech.									
Closing	time/open	ing time [s	s]:						
0,2									
Repeata	bility ± [m	m]:							
0,05									
Min./ma	x. operatir	ng pressure	e [bar]:						
4/10									
Air volu	me per cyc	ele [cm³]:							
2									
Min./ma	x. operatir	ng tempera	ature. [°C]:						
5/80									
Temp. re	esistant ve	rsion up to	150°C [ad	dd to part	number]:				
T2									
Piston d	liameter [n	nm]:							
12									
Weight	[kg]:								
0,08									

Parallel Gripper | Three-jaw gripper Angle gripper Internal-hole gripper GK25N GK35N GK40N GK50N GK15N GK20N Bumper blocks

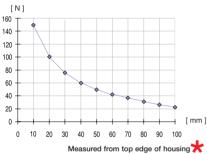
Pivoting arm gripper


Advantages, benefits, comparisons and tips! Stacks of information all about this product are on page 147.

Gripping force as a function of opening angle



Gripping force as a function of jaw length (measured at 1° opening angle)



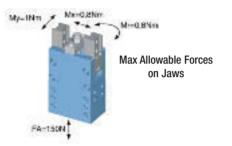


All data measured at 6 bar. See Page 147 for Accessory list.



Electric gripper

Other grippers



Sommer-automatic

Grippers

Separators

Swivel units

Rotating jaws

Axial compensators

Tool changers

Linear cylinders

Shock absorbers

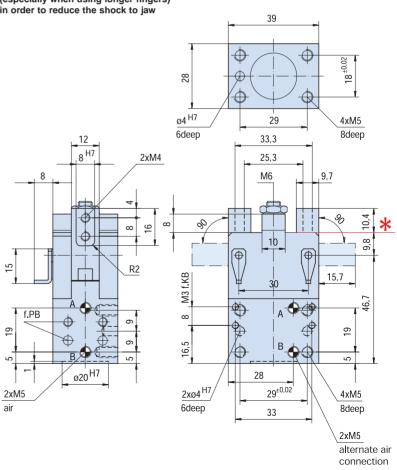
Rotary cylinders

Air vane motors


Vacuum components

Accessories Quick finder


Flow control valves are recommended (especially when using longer fingers) in order to reduce the shock to jaw

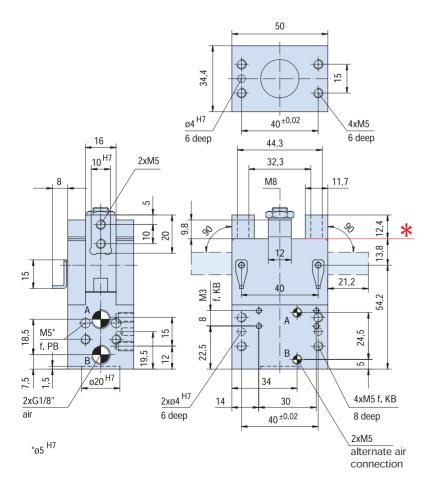


Parallel Gripper		Three-jaw (Angle gripper			Internal-hole gripper			
GK15N	GK20N	GK25N	GK35N		GK40N	GK50N		Bumper blocks	







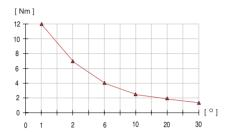


Electric gripper

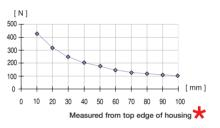
Other grippers


Advantages, benefits, comparisons and tips! Stacks of information all about this product are on page 147.

Gripping force as a function of opening angle



Gripping force as a function of jaw length (measured at 1° opening angle)





All data measured at 6 bar.

See Page 147 for Accessory list.

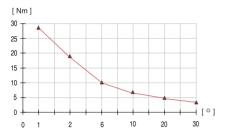




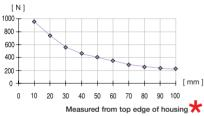
Parallel Gripper		Three-jaw gripper		Angle gripper			Internal-hole gripper	
GK15N	GK20N	GK25N	GK35N	GK40N	GK50N		Bumper blocks	

Advantages, benefits, comparisons and tips! Stacks of information all about this product are on page 147.

Gripping force as a function of opening angle



Gripping force as a function of jaw length (measured at 1° opening angle)



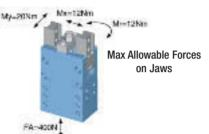


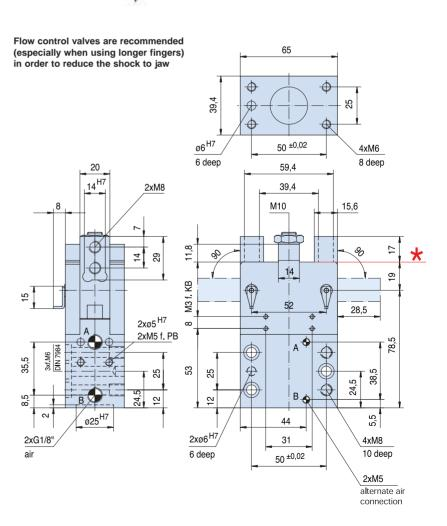
Con Dana 447 for Annangue lie



Electric gripper


Other grippers

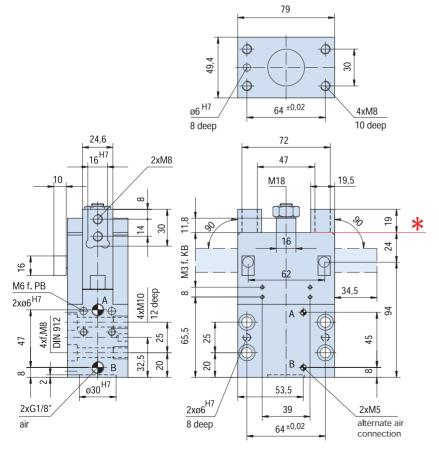




Parallel (lel gripper Three-jaw gripper Angle gripper		ipper	Internal-hole gripper			
GK15N	GK20N	GK25N	GK35N	GK40N	GK50N	Bumper blocks	





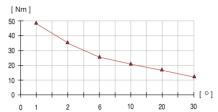


Electric gripper

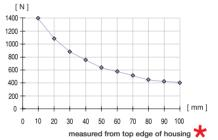
Other grippers

Advantages, benefits, comparisons and tips! Stacks of information all about this product are on page 147.

Gripping force as a function of opening angle



Gripping force as a function of jaw length (measured at 1° opening angle)



Order n	0.:					
GK40 N						
Drive:						
pneum.						
Stroke p	oer jaw [°]:					
90						
Gripping	g force in c	losing [N]	**:			
1400						
Gripping	g torque in	closing [N	lm]:			
48						
Self-loc	king via:					
mech.						
Closing	time/open	ing time [s	i]:			
0,4						
Repeata	ability ± [m	m]:				
0,1						
Min./ma	x. operatir	g pressur	e [bar]:			
4/10						
Air volu	me per cyc	le [cm³]:				
78						
Min./ma	x. operatir	g tempera	ature. [°C]:			
5/80						
Temp. re	esistant ve	rsion up to	150°C [ad	dd to part	number]:	
T2						
Piston o	liameter [n	nm]:				
40						
Weight	[kg]:					
1,67						

All data measured at 6 bar.

See Page 147 for Accessory list.

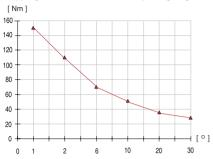
** Measured at 10 mm from top edge of housing.



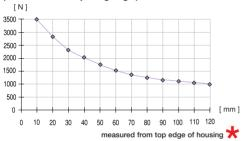
Parallel gripper		Three-jaw gripper		Angle gripper			Internal-hole gripper	
GK15N	GK20N	GK25N	GK35N	GK40N	GK50N		Bumper blocks	

Advantages, benefits, comparisons and tips! Stacks of information all about this product are on page 147.

Gripping force as a function of opening angle



Gripping force as a function of jaw length (measured at 1° opening angle)

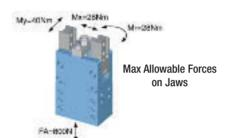






Electric gripper

Other grippers



Flow control valves are recommended (especially when using longer fingers) 100 in order to reduce the shock to jaw 4xM10 80 15 deep Φ ₩ 64 4 Φ 25 ^{±0,02} 2xø8^{H7} 32 2xM10 20^{H7} ø6^{H7} 12 deep 90 □10 M12 24 9 22 33 30 4xM10 15 deep 78 46 4xf.M8 DIN 912 for clamping block 88 24 50 50 B -25 Ж ø30^{H7} 2xG1/4 2xø8^{H7} 80 ±0,02 2xG1/8" 12 deep alternate air

All data measured at 6 bar.

See Page 147 for Accessory list.

Compliant finger gripper GZ8 up to GZ65

things worth knowing

Advantages and uses

... high-grip force ... also available with grip force safety device ...

continuously adjustable stroke

compact design and minimal weight

... simple construction, The best functionality, with a great price! ...

any desired installation position

> position sensing possible through inductive proximity switch

high reliability and long service life

Characteristics

Function

Drive: two unsynchronized, single-action cylinders

(depending upon model) with direct drive

single-action cylinder with integrated spring

for grip force safety devices

Transfer: lever principle

Piece-positioning: via dominant gripper jaw with adjustment screw

Material

Housing: hard-anodized aluminum hard nickeled steel **Functional parts:**

Maintenance

Recommended at: 1.5 million cycles

filtered high-pressure air (10 µm), dry or oiled **Actuation:**

Maintenance

- see owners' manual of the mechanics:

Basic explanations

Terms and illustrations

Grip force safety device: required during pressure loss for maintaining position of workpiece - pneumatic: through pressure retention (one-way valve required DSV 1/8)

- mechanical: through spring pre-tension

- spring power: specifications based on minimum spring pre-tension

Total power: arithmetic sum of the individual elements on the gripper jaws

Closing and opening times: required time for the gripper jaws to cover the maximum stroke length Schematic: displays static forces and momenta that can additionally affect grip force

Page 447

Models

Cylinder Spring recoil GZ... Integrated grip force safety device

1x effective

...D 2x effective

Accessories

Accessory recommendations:

Pressure safety valves

Inductive proximity switch Page 428 Bracket for inductive proximity switch Page 432 Pneumatic fittings Page 442 Page 444 Tubing Page 445 Control valves



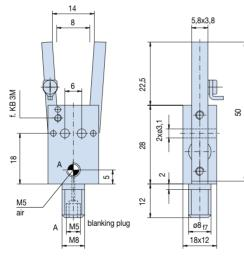


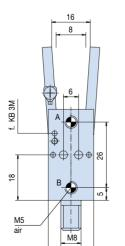






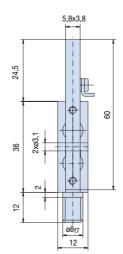






GZ8-16E

GZ8-16D

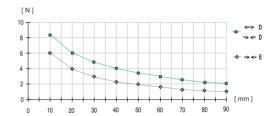


Compliant finger gripper

Advantages, benefits, comparisons and tips! Stacks of information all about this product are on page 155.

Gripping force as a function of jaw length

Electric gripper



measured from top edge of housing

Order no	o.:									
Z8-16 E	GZ8-16 D									
Orive:										
neum.	pneum.									
Stroke per jaw adjustable [mm]:										
3	4									
Stroke p	er jaw adj	ustable [°]								
5	5									
Gripping torque in closing [Nm]:										
0,12	0,15									
Gripping torque in opening [Nm]:										
-	0,23									
Self-locking via:										
SV1/8	DSV1/8									
Closing time/opening time [s]:										
0,05	0,05									
Repeata	bility ± [m	m]:								
0,1	0,1									
/lin./ma	x. operatin	g pressure	e [bar]:							
5/8	5/8									
Air volu	ne per cyc	le [cm³]:				ĺ				
0,23	0,5									
/lin./ma	x. operatin	g tempera	ture [°C]:			ĺ				
5/80	5/80									
Temp. resistant version up to 150° C [add to part number]:										
TS	TS									
Weight [kg]:					ĺ				
0,05	0,047									

^{*} Measured at 10 mm from top edge of housing.

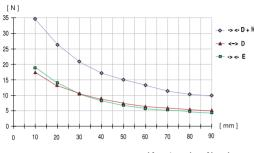
 Parallel gripper
 Three-jaw gripper
 Angle gripper
 Internal-hole gripper

 GZ8-16E
 GZ8-16D
 GZ11-18E
 GZ18-23D
 GZ25-35E
 GZ25-35G
 GZ25-35D
 GZ25-35G


Compliant finger gripper

Advantages, benefits, comparisons and tips! Stacks of information all about this product are on page 155.

Gripping force as a function of jaw length



measured from top edge of housing



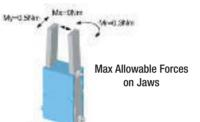
All data measured at 6 bar.

See Page 155 for Accessory list.

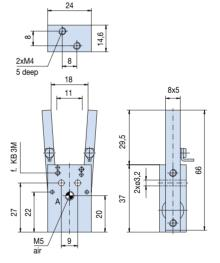


Electric gripper

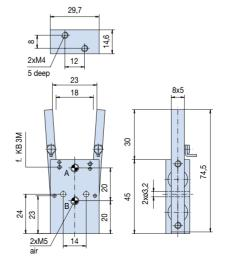
Other grippers



FA-SUN I



GZ11-18E



GZ18-23D

^{*} Measured at 10 mm from top edge of housing.



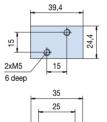




16x6

9

55



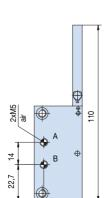
KB 3M

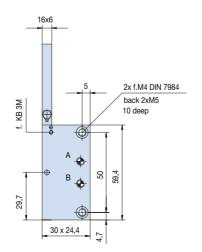
34,6

M5

GZ25-35E

GZ25-35G



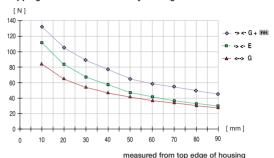


Compliant finger gripper

Advantages, benefits, comparisons and tips! Stacks of information all about this product are on page 155.

Gripping force as a function of jaw length

Electric gripper



Order no.: GZ25-35 GZ25-35 Е Drive: pneum. Stroke per jaw [mm]: 5 5 Stroke per jaw [°]: Gripping torque in closing [Nm]: 5,4 Gripping torque in opening [Nm]: Self-locking via: Spring Spring Closing time/opening time [s]: 0,2/0,3 0,2/0,2 Repeatability ± [mm]: 0,1 Min./max. operating pressure [bar]: Air volume per cycle [cm³]: 6 Min./max. operating temperature [°C]: Temp. resistant version up to 150° C [add to part number]: Weight [kg]: 0,253 0,313

All data measured at 6 bar.

* Measured at 10 mm from top edge of housing.

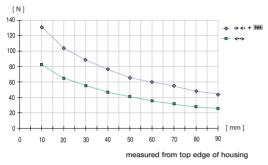
See Page 155 for Accessory list.

Parallel	gripper	Three-jaw	gripper	Angle gri	ipper	nternal-hole gr	ipper	
G78-16F	G78-16D	G711-18F	G718-23F	G725-35E	G725_35G	C725_25D	C755	:_G!

Compliant finger gripper

Advantages, benefits, comparisons and tips! Stacks of information all about this product are on page 155.

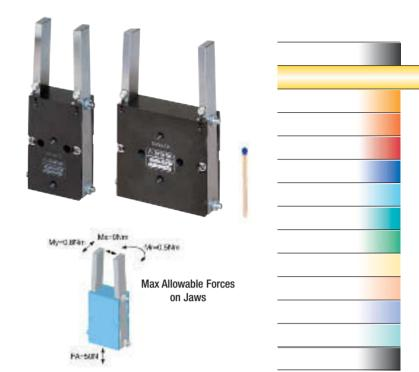
Gripping force as a function of jaw length





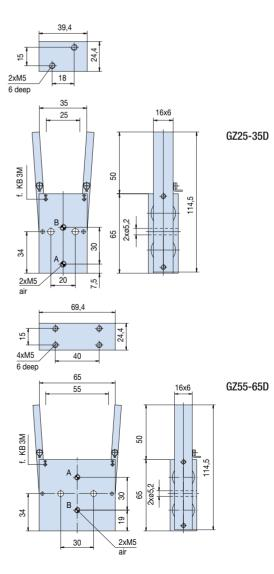
All data measured at 6 bar.

See Page 155 for Accessory list.



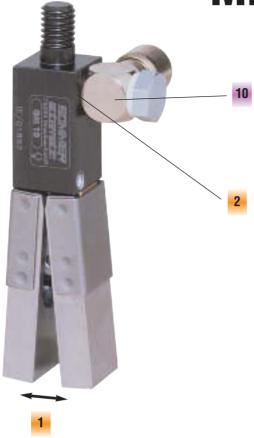
Electric gripper

Other grippers



^{*} Measured at 10 mm from top edge of housing.

Mini-finger gripper



Features

1 Stroke

2 Air connection at the side

Accessories

10 Compressed air fitting

Operation


A double-acting pneumatic cylinder drives an internal linkage. The jaws move concentrically and are connected to the center section by links (pivoting arms).

So simple it's scary

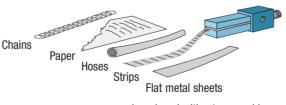
Due to its slim design, it doesn't need much space. By changing the pin linkage configuration, the gripper can be changed from air-closing and spring-opening to air-opening and spring-closing. The jaws are made of steel and the face can be machined up to 10 mm (12 mm in case of the GM16). Depending on the form of the work piece, the jaw can be turned, milled or drilled as shown in the examples. On the GM10 and GM16, the air connections are on the front and side. The GM16 is also available in a double-acting version (without spring) for fast cycles - see GM16D. On this model, the two air connections are located on the front. Sensing is not possible due to the small size of these grippers; it must be done by means of valves. A special gripper, the doubleacting GM22D is available as a larger and more powerful size without a spring (closing force = 55 Ncm, opening force = 30 Ncm). A drawing is available upon request.

By the way:

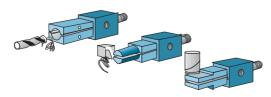
The GM10 is supplied with a spacer with which the gripper fingers can be set exactly parallel for machining. On the GM16, this function is assumed by the grub screw in the right-hand jaw.



The slim design of these grippers allows several of them to be installed side by side.



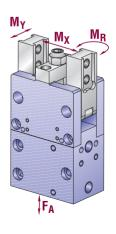
can be gripped without any problems.



The jaws of the grippers can be machined in many different ways, for example, drilling, turning or milling.

Schematic...

On every product page, you will find the following schematic which helps describe the max allowable forces and movements for that particular model.



Mini-finger gripper GM10/GM16/GM22

things worth knowing

Advantages and uses

- ... high-grip force with the smallest size ... gripper jaws configured as blank ...
- ... link adjustable for high power during closing or opening ...
- centrally opening and closing
 - any desired installation position
 - high reliability and long service life

... extremely slender design takes little space!

Characteristics

Function

Drive GM10, GM16: single-acting cylinder with spring return

Drive GM16D, GM22D: double-acting pneumatic cylinder with integrated spring as grip force safety device

Power transfer: toggle type linkage

Material

Housing: hard-anodized aluminum

Functional parts: steel

Maintenance

Recommended at: 1.5 million cycles

Actuation: filtered high-pressure air (10 µm), dry or oiled maintenance of the mechanics:

Maintenance

of the mechanics – see owners' manual –

Basic explanations

Terms and illustrations

Grip force safety device: required during pressure loss for maintaining position of workpiece - pneumatic/hydraulic: through pressure retention (one-way valve required DSV1/8)

- mechanical: through spring pre-tension

spring power: specifications based on minimum spring pre-tension

Total power: arithmetic sum of the individual elements on the gripper jaws

Closing and opening times: required time for the gripper jaws to cover the maximum stroke length
Schematic: displays static forces and momenta that can additionally affect grip force

Models

Joints convertible for either spring-opening or spring-closing.

Accessories

Accessory recommendations:

Pneumatic fittings
 Tubing
 Control valves
 Pressure safety valves

Page 444
Page 445
Page 447





